Package leaflet: Information for the user Clexane Syringes, 2,000 IU (20 mg)/0.2 ml solution for injection in pre-filled syringes

Clexane Syringes, 4,000 IU (40 mg)/0.4 ml solution for injection in pre-filled syringes Clexane® Syringes, 6,000 IU (60 mg)/0.6 ml solution for injection in pre-filled syringes

Clexane Syringes, 8,000 IU (80 mg)/0.8 ml solution for injection in pre-filled syringes

Clexane[®] Syringes, 10,000 IU (100 mg)/1 ml solution for injection in pre-filled syringes with Eris needle guard safety system enoxaparin sodium

sanofi

Read all of this leaflet carefully before you start using this medicine because it contains important information for you.

Keep this leaflet. You may need to read it again. If you have any further questions, ask your

doctor or pharmacist or nurse.

This medicine has been prescribed for you only. Do not pass it on to others. It may harm them,

even if their signs of illness are the same as yours. If you get any side effects, talk to your doctor or pharmacist. This includes any possible side effects not listed in this leaflet. See section 4.

What is in this leaflet

- 1. What Clexane Syringes are and what they are used for
- 2. What you need to know before you use Clexane Syringes
- 3. How to use Clexane Syringes
- 4. Possible side effects
- 5. How to store Clexane Syringes
- 6. Contents of the pack and other information

1. WHAT CLEXANE SYRINGES ARE AND WHAT THEY ARE USED FOR

Clexane Syringes contain the active substance called enoxaparin sodium. This belongs to a group of medicines called 'low molecular weight heparin' or LMWH. **How Clexane Syringes work**

Clexane Syringes work in two ways: 1) Stopping existing blood clots from getting

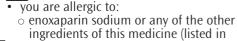
any bigger. This helps your body to break them down and stops them from causing you harm. 2) Stopping new blood clots from forming in your blood. What Clexane Syringes are used for

Clexane Syringes can be used to: Treat blood clots that are in your blood

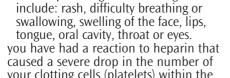
Stop blood clots from forming in your

- blood in the following situations:
- o before and after an operation when you have a short-term illness and will
- not be able to move around for some time. o if you have experienced a blood clot due to cancer to prevent further clots from forming
- Stop blood clots from forming when you have unstable angina (where not enough blood gets to your heart) or after a heart attack
- Stop blood clots from forming in the tubes of your dialysis machine (used for people with severe kidney problems). 2. WHAT YOU NEED TO KNOW BEFORE YOU USE CLEXANE SYRINGES

X Do not use Clexane Syringes if:



section 6) heparin or other low molecular weight heparins such as nadroparin, tinzaparin or dalteparin. Signs of an allergic reaction



- your clotting cells (platelets) within the last 100 days you have antibodies against enoxaparin in your blood
- you are bleeding heavily or have a condition with a high risk of bleeding, such as:
- o stomach ulcer, recent surgery of the brain or eyes, or recent bleeding stroke.
- you are using Clexane Syringes to treat blood clots and are going to have within 24 hours:
 a spinal or lumbar puncture
- o an operation with epidural or spinal anaesthesia. Do not use Clexane Syringes if any of the above

apply to you. If you are not sure, talk to your doctor or pharmacist before using Clexane Syringes. Warnings and precautions

Clexane Syringes should not be interchanged with other 'low molecular weight heparins' such as nadroparin, tinzaparin or dalteparin. This is

because they are not exactly the same and do not have the same activity and instructions for use. Talk to your doctor or pharmacist before using Clexane Syringes if: you have ever had a reaction to heparin that

caused a severe drop in the number of your clotting cells (platelets)

- you have had a heart valve fitted you have endocarditis (an infection of the inner lining of the heart) you have a history of gastric ulcer
- you have had a recent stroke
- you have high blood pressure you have diabetes or problems with blood vessels in the eye caused by diabetes (called
- diabetic retinopathy)
- you have had an operation recently on your eyes you are elderly (over 65 years old) and especially if you are over 75 years old
- you have kidney problems you have liver problems
- you are underweight or overweight you have high levels of potassium in your blood
- (this may be checked with a blood test) you are currently using medicines which affect
- bleeding (see section 2, 'Other medicines and
- Clexane Syringes') you have any problem with your spine or you

have had spinal surgery. If any of the above apply to you (or you are not sure), talk to your doctor or pharmacist before using Clexane Syringes.

For patients receiving doses higher than 210 mg/

day, this medicine contains more than 24 mg sodium (main component of cooking/table salt) in each dose. This is equivalent to 1.2% of the recommended maximum daily intake of sodium for an adult.

Tests and checks You may have a blood test before you start using this medicine and at intervals while you are using

it; this is to check the level of the clotting cells (platelets) and potassium in your blood.

Use in children and adolescents The safety and efficacy of Clexane Syringes has not been evaluated in children or adolescents.

Other medicines and Clexane Syringes Tell your doctor or pharmacist if you are taking or might take any other medicines. warfarin – used for thinning the blood

- aspirin (also known as acetylsalicylic acid or ASA), clopidogrel or other medicines used to stop blood clots from forming (see section 3, 'Changing anticoagulant medicine')
- dextran injection used as a blood replacer ibuprofen, diclofenac, ketorolac or other medicines known as non-steroidal anti-inflammatory medicines which are used to treat pain and
- swelling in arthritis and other conditions prednisolone, dexamethasone or other
- medicines used to treat asthma, rheumatoid arthritis and other conditions medicines which increase potassium levels in your blood such as potassium salts, water pills,

and some medicines for heart problems.

Operations and anaesthetics

If you are going to have a spinal or lumbar puncture, or an operation where an epidural or spinal anaesthetic is used, tell your doctor that you are using Clexane Syringes.

Pregnancy and breast-feeding If you are pregnant, think you may be pregnant

or are planning to have a baby, ask your doctor or pharmacist for advice before taking this medicine. If you are pregnant and have a mechanical heart

valve, you may be at an increased risk of developing blood clots. Your doctor should discuss this with you. If you are breast-feeding or plan to breast-feed,

you should ask your doctor for advice before taking this medicine.

Driving and using machines Clexane Syringes do not affect the ability to drive

and operate machinery It is advised that the trade name and batch

number of the product you are using are recorded by your healthcare professional. 3. HOW TO USE CLEXANE SYRINGES

Always use this medicine exactly as your doctor or

pharmacist has told you. Check with your doctor or pharmacist if you are not sure. Having this medicine

Your doctor or nurse will normally give you

- Clexane Syringes. This is because it needs to be given as an injection. Clexane Syringes are usually given by injection
- underneath the skin (subcutaneous). • Clexane Syringes can be given by injection into your vein (intravenous) after certain types of heart attack or operations.
- Clexane Syringes can be added to the tube leaving the body (arterial line) at the start of a dialysis session.
- Do not inject Clexane Syringes into a muscle.

How much will be given to you

- Your doctor will decide how much Clexane Syringes to give you. The amount will depend on the reason it is being used. If you have problems with your kidneys you may
- be given a smaller amount of Clexane Syringes. 1) Treating blood clots that are in your blood

The usual dose is 150 IU (1.5 mg) for every

- kilogram of your bodyweight once a day or 100 IU (1 mg) for every kilogram of your bodyweight twice a day. Your doctor will decide how long you should
- receive Clexane Syringes. 2) Stopping blood clots from forming in your

blood during operations or periods of limited mobility due to an illness The dose will depend on how likely you are

- to develop a clot. You will be given 2,000 IU (20 mg) or 4,000 IU (40 mg) of Clexane Syringes each day. If you are going to have an operation your first injection will be usually given 2 hours or
- 12 hours before your operation. If you have restricted mobility due to illness, you will normally be given 4,000 IU (40 mg) of
- Clexane Syringes each day. Your doctor will decide how long you should
- receive Clexane Syringes. 3) Stopping blood clots when you have unstable
- angina or after you have had a heart attack Clexane Syringes can be used for two different types of heart attack.
- The amount of Clexane Syringes given to you will depend on your age and the kind of heart attack you have had.

NSTEMI (Non-ST segment Elevation Myocardial Infarction) type of heart attack: • The usual dose is 100 IU (1 mg) for every

- kilogram of your bodyweight every 12 hours. Your doctor will normally ask you to take aspirin (acetylsalicylic acid) as well.
- Your doctor will decide how long you should receive Clexane Syringes.

Infarction) type of heart attack if you are under 75 years old: An initial dose of 3,000 IU (30 mg) of Clexane Syringes will be given as an injection into

STEMI (ST segment Elevation Myocardial

- your vein. At the same time you will also be given Clexane Syringes as an injection underneath
- your skin (subcutaneous injection). The usual dose is 100 IU (1 mg) for every kilogram of your bodyweight, every 12 hours. Your doctor will normally ask you to take aspirin (acetylsalicylic acid) as well. Your doctor will decide how long you should
- receive Clexane Syringes. STEMI type of heart attack if you are 75 years

old or older:

- The usual dose is 75 IU (0.75 mg) for every kilogram of your bodyweight, every 12 hours. The maximum amount of Clexane Syringes
- given for the first two injections is 7,500 IU (75 mg). Your doctor will decide how long you should receive Clexane Syringes.

For patients that have an operation called percutaneous coronary intervention (PCI):

- Depending on when you were last given Clexane Syringes, your doctor may decide to give an additional dose of Clexane
- injection into your vein. 4) Stopping blood clots from forming in the tubes of your dialysis machine The usual dose is 100 IU (1 mg) for every kilogram of your bodyweight. Clexane Syringes are added to the tube leaving

Syringes before a PCI operation. This is by

the body (arterial line) at the start of a dialysis session. This amount is usually enough for a

4-hour session. However, your doctor may give

you a futher dose of 50 IU to 100 IU (0.5 to 1 mg) for every kilogram of your bodyweight, if necessary Giving yourself an injection of Clexane Syringes If you are able to give Clexane Syringes to yourself, your doctor or nurse will show you how to do this. Do not try to inject yourself if you have not been trained how to do so. If you are not sure what

to do, talk to your doctor or nurse immediately.

Performing the injection properly under the skin

(called "subcutaneous injection") will help reduce pain and bruising at the injection site.

Before injecting yourself with Clexane Syringes Collect together the items that you need: syringe, alcohol swab or soap and water, and sharps container

Check the expiry date on the medicine. Do not

- Check the syringe is not damaged and the medicine in it is a clear solution. If not, use another syringe Make sure you know how much you are going
- to inject Check your stomach to see if the last injection caused any redness, change in skin colour, swelling, oozing or is still painful. If so talk to your doctor or nurse

Instructions on injecting yourself with Clexane

Syringes:

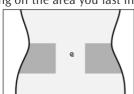
and out towards your sides.

use if the date has passed

Preparing the injection site 1) Choose an area on the right or left side of your stomach. This should be at least 5 centimetres away from your belly button



- Do not inject yourself within 5cm of your belly button or around existing scars or bruises.
- Change the place where you inject between the left and right sides of your stomach, depending on the area you last injected.

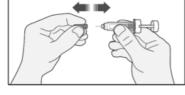


- 2) Wash your hands. Cleanse (do not rub) the area that you will inject with an alcohol swab or soap and water.
- 3) Sit or lie in a comfortable position so you are relaxed. Make sure you can see the place you are going to inject. A lounge chair, recliner, or bed propped up with pillows is ideal.

Selecting your dose

1) Carefully pull off the needle cap from the syringe. Throw away the cap.

- Do not press on the plunger before injecting yourself to get rid of air bubbles. This can lead to a loss of the medicine. Once you have removed the cap, do not allow
- the needle to touch anything. This is to make sure the needle stays clean (sterile).



- 2) When the amount of medication in the syringe already matches your prescribed dose, there is no need to adjust the dose. You are now ready to inject. 3) When the dose depends on your body weight,
- you may need to adjust the dose in the syringe to match the prescribed dose. In that case, you can get rid of any extra medicine by holding the syringe pointing down (to keep the air bubble in the syringe) and ejecting the extra amount into a container. 4) A drop may appear at the tip of the needle. If
- this occurs, remove the drop before injecting by tapping on the syringe with the needle pointing down. You are now ready to inject.

- 1) Hold the syringe in the hand you write with (like a pencil). With your other hand, gently pinch the cleaned area of your stomach between your forefinger and thumb to make a fold in the skin. Make sure you hold the skin fold throughout the injection.
- straight down (vertically at a 90° angle). Insert the full length of the needle into the skin fold.

2) Hold the syringe so that the needle is pointing



- of the stomach. Complete the injection using all of the medicine in the syringe. 4) Remove the needle from the injection site by pulling it straight out. A protective sleeve will
- automatically cover the needle. You can now let go of the skin fold. The safety system only releases the protective sleeve when the syringe has been emptied by pressing the plunger all the way down.



2) Drop the used syringe into a sharps container.

- Close the container lid tightly and place the container out of reach of children. When the container is full, dispose of it as your doctor or
- pharmacist has instructed. Any unused medicine or waste material should be disposed of in accordance with local requirements. Changing anticoagulant medicine

Changing from Clexane Syringes to blood thinners called vitamin-K antagonists (such as

Your doctor will ask you to have blood tests

called INR and tell you when to stop Clexane **Changing from blood thinners called**

vitamin-K antagonists (such as warfarin) to

Clexane Syringes Stop taking the vitamin-K antagonist. Your doctor will ask you to have blood tests called INR and tell you when to start Clexane Syringes.

 Changing from Clexane Syringes to treatment with direct oral anticoagulants Stop taking Clexane Syringes. Start taking the

time you would have had the next injection,

then continue as normal. Changing from treatment with direct oral anticoagulants to Clexane Syringes Stop taking the direct oral anticoagulant. Do not start treatment with Clexane Syringes until

direct oral anticoagulant 0 to 2 hours before the

12 hours after the final dose of the direct oral anticoagulant. If you use more Clexane Syringes than you If you think that you have used too much or too little Clexane Syringes, tell your doctor or pharmacist or nurse immediately, even if you

have no signs of a problem. If a child accidentally injects or swallows Clexane Syringes, take them to a

hospital casualty department straight away. If you forget to use Clexane Syringes If you forget to give yourself a dose, have it as soon as you remember. Do not give yourself a double dose on the same day to make up for a forgotten dose. Keeping a diary will help to make sure you

do not miss a dose. If you stop using Clexane Syringes

It is important for you to keep having Clexane Syringes injections until your doctor decides to stop them. If you stop, you could get a blood clot which can be very dangerous.

If you have any further questions on the use of this medicine, ask your doctor or pharmacist or nurse.

4. POSSIBLE SIDE EFFECTS

Like all medicines, this medicine can cause side effects, although not everybody gets them. **Serious side effects**

Stop using Clexane Syringes and talk to a

doctor or nurse straight away if you get any signs of a severe allergic reaction (such as rash, difficulty breathing or swallowing, swelling of the face, lips, tongue, oral cavity, throat or eyes)

Stop using Clexane Syringes and seek medical attention immediately if you notice any of the following symptoms:

 A red, scaly widespread rash with bumps under the skin and blisters accompanied by fever. The symptoms usually appear at the initiation of treatment (acute generalized exanthematous

pustulosis). Like other similar medicines to reduce blood clotting, Clexane Syringes may cause bleeding.

you have any bleeding that does not stop by itself

This may be life-threatening. In some cases the bleeding may not be obvious. Talk to your doctor straight away if:

 you have signs of too much bleeding such as being very weak, tired, pale, or dizzy with headache or unexplained swelling Your doctor may decide to keep you under closer observation or change your medicine.

You should tell your doctor straight away:

- if you have any sign of blockage of a blood vessel by a blood clot such as: o cramping pain, redness, warmth, or swelling in
 - one of your legs these are symptoms of deep vein thrombosis o breathlessness, chest pain, fainting or
 - coughing up blood these are symptoms of a pulmonary embolism
- if you have a painful rash of dark red spots under the skin which do not go away when you put pressure on them
- Your doctor may request you perform a blood test to check your platelet count.

Other side effects **Very common** (may affect more than 1 in

10 people): Bleeding

Increases in liver enzymes

Common (may affect up to 1 in 10 people):

you bruise more easily than usual – this could

- be because of a blood problem with low platelet pink patches on your skin – these are more
- likely to appear in the area you have been injected with Clexane Syringes skin rash (hives, urticaria)
- itchy red skin
- bruising or pain at the injection site decreased red blood cell count
- high platelet counts in the blood · headache.
- **Uncommon** (may affect up to 1 in 100 people):

sudden severe headache – this could be a sign

- of bleeding in the brain • a feeling of tenderness and swelling in your stomach – you may have bleeding in your
- stomach large red irregularly shaped skin lesions with or without blisters
- skin irritation (local irritation) yellowing of your skin or eyes and your urine becomes darker in colour – this
- could be a liver problem **Rare** (may affect up to 1 in 1,000 people): severe allergic reaction – the signs may include: a rash, swallowing or breathing

- problems, swelling of your lips, face, throat or tongue increased potassium in your blood – this is more likely to happen in people with
- kidney problems or diabetes. Your doctor will be able to check this by carrying out a blood test an increase in the number of eosinophils in your blood – your doctor will be able to
- check this by carrying out a blood test • osteoporosis (a condition where your bones
- are more likely to break) after long term use tingling, numbness and muscular weakness (particularly in the lower part of your body)
- when you have had a spinal puncture or a spinal anaesthetic loss of control over your bladder or bowel (so you cannot control when you go to the
- toilet) hard mass or lump at the injection site Reporting of side effects

If you get any side effects, talk to your doctor or pharmacist or nurse. This includes any possible side effects not listed in this leaflet.

You can also report side effects directly via the Yellow Card Scheme at: www.mhra.gov.uk/yellowcard or search for MHRA Yellow Card in the Google Play or Apple App Store.

By reporting side effects you can help provide more information on the safety of this

5. HOW TO STORE CLEXANE SYRINGES Do not store above 25°C. Do not freeze. Keep this medicine out of the sight and reach of

children. Do not use this medicine after the expiry date which is stated on the label. The expiry date refers to the last day of that month.

in the syringe, particulate matters in the solution, or an abnormal colour of the solution (see "What Clexane Syringes look like and contents of the Medicines should not be disposed of via wastewater or household waste. Ask your pharmacist how to

Do not use this medicine if you notice a breach

measures will help protect the environment. 6. CONTENTS OF THE PACK AND OTHER **INFORMATION** What Clexane Syringes contain

dispose of medicines no longer required. These

The active substance is enoxaparin sodium • Each mL contains 100 mg enoxaparin sodium,

equivalent to 10,000 IU of anti-Xa activity Each pre-filled syringe of 0.2 mL contains 2,000 IU (20 mg) of enoxaparin sodium

- Each pre-filled syringe of 0.4 mL contains 4,000 IU (40 mg) of enoxaparin sodium
- Each pre-filled syringe of 0.6 mL contains 6,000 IU (60 mg) of enoxaparin sodium
- Each pre-filled syringe of 0.8 mL contains 8,000 IU (80 mg) of enoxaparin sodium
- Each pre-filled syringe of 1 mL contains 10,000 IU (100 mg) of enoxaparin sodium The other ingredient is water for injections

What Clexane Syringes look like and contents of

the pack Clexane Syringes is a clear, colourless to yellowish solution for injection in a glass pre-filled syringe

(with an automatic safety system). It is supplied in packs of 2, 5, 6, 10, 12, 20, 24, 30, 50, 100 pre-filled syringes, and in multi-packs of 3 x 10, 9 x 10, 100 x 10, and 200 x 10 pre-filled

syringes. Not all pack sizes may be marketed. **Marketing Authorisation Holder** Sanofi, 410 Thames Valley Park Drive, Reading, Berkshire, RG6 1PT, UK

Manufacturer Sanofi Winthrop Industrie

Tel: 0800 035 2525

Boulevard Industriel 76580 Le Trait, France This leaflet was last revised in December 2021 Other sources of information

email: uk-medicalinformation@sanofi.com

Detailed and recent information about this product is available by scanning the QR code which is present below, with a smartphone. The same

information is also available at the following URL: www.clexanepatientsupport.co.uk

